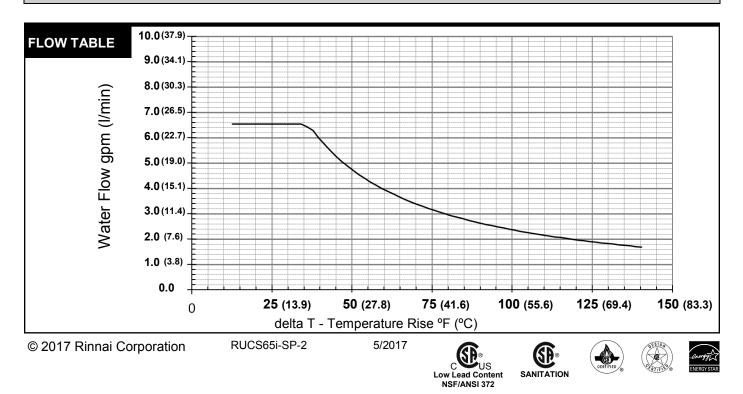
Rinnai	RUCS65i (KCM2025FFU)
Type of Appliance	Condensing, Tankless, Temperature controlled, continuous flow, gas hot water system, Energy Star Qualified
Rinnai model number	REU-KCM2025FFU-US
Operation / Installation	Forced combustion; indoor only; Certified for installation in Manufactured (Mobile) Homes
Minimum/Maximum Gas Rate (Input)	10,300 - 130,000 BTU/h
Electrical	Appliance:AC 120 Volts - 60 HzTemperature Controller:DC 12 Volts
Electrical Consumption	Normal: 89 w Standby: 1.3 w Anti-frost protection: 167 w
Amperage	Max: 2.3A Fuse: 10A
Ignition System	Direct electronic ignition
Hot Water Capacity	Minimum flow rate: 0.26 GPM (1 l/min) Minimum activation flow rate: 0.4 GPM (1.5 l/min) Maximum flow rate: 6.5 GPM (24.6 l/min)
Temperature (with remote)	120° - 140° F (49°- 60°C)
Temperature (without remote)	120° F (49°C), 125° F (49°C), 135° F (57°C), or 140° F (60°C)
Approved Gas Types	Natural or Propane (ensure unit matches gas type)
Uniform Energy Factor (UEF)	0.90
Service Connections	Gas supply: 3/4 inch (19mm) MNPT Cold water inlet: 3/4 inch (19mm) MNPT Hot water outlet: 3/4 inch (19mm) MNPT
Water Flow Control	Water flow sensor, electronic water control and fixed by-pass
Minimum/Maximum Water Supply Pressure	50 - 150 PSI (345-1035 KPa) ( recommended 60 - 80 PSI (414 - 552 KPa) for optimal performance)
High Altitude Capability	Up to 5,400 ft (1646 m) elevation above sea level

Rinnai is continually updating and improving products; therefore, specifications are subject to change without prior notice. Local, state, provincial and federal codes must be adhered to prior to installation.





**Controller Cable Safety Devices** 

RUCS65i (KCM2025FFU

Remaining flame (OHS)

Automatic frost protection

Back of heater - 0 inches

From vent pipe - 0 inches

Back of heater - 0 inches

Bottom of heater - 12 inches (305mm)

• Thermal fuse

• Front of heater - 6 inches \*(152mm) • Bottom of heater - 12 inches (305mm)

• Sides of heater - 1/2 inches (13mm) • From vent pipe - 0 inches

Natural Gas: min 4" W.C. (2.5mbar) max 10.5" W.C. (26.1mbar) Propane Gas: min 8" W.C. (20mbar) max 13.5" W.C. (33.6mbar)

MC-91-2US (optional maximum of 4 can be installed) Do not install MC-100V-1US or BC-100V-1US

Non-polarized two-core cable, minimum 22 AWG

- Flame failure Flame Rod
- Boiling protection
- Combustion fan rpm check
- Over current glass fuse
- Top of heater 6 inches (152mm)

• Sides of heater - 2 inches (51mm)

• Top of heater - 2 inches (51mm)

Front of heater - 6 inches \*(152mm) •

\* 24 inches (610mm) required for service

**Clearances from Combustibles** 

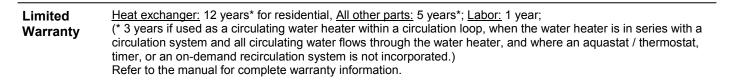
- **Clearances from Non-combustibles**
- \* 24 inches (610mm) required for service
- Min. / Max. Gas Supply Pressure

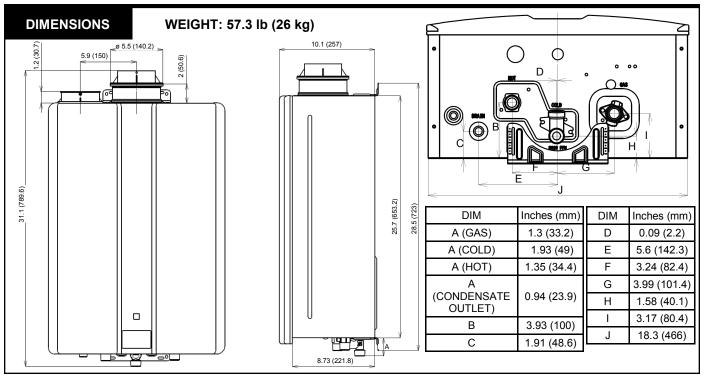
Manifold Gas Pressure (inches W.C.)

NOx

Venting

high fire 2.27" W.C. (5.7mbar) low fire 1.00" W.C. (2.5mbar) Natural Gas: Propane Gas: high fire 2.58" W.C. (6.4mbar) low fire 1.08" W.C. (2.7mbar) Complies with South Coast Air Quality Management District 14 ng/J or 20 ppm NOx emission levels Direct Vent system designed for use with Ubbink Polypropylene Concentric Vent, Twin Pipe PVC/CPVC (3" and 4" configurations), or Centrotherm 3" Polypropylene (with Centrotherm Twin Pipe Adapter) See installation and operation manual for details regarding installation and allowed vent lengths.





Rinnai Corporation • 103 International Drive • Peachtree City, GA 30269 • Toll-Free: 1-800-621-9419 • Fax: 678-364-8643 • www.rinnai.us