

Mid-Ohio Valley Safety Council BWC Pharmacy Update Impacting Opioid Utilization

August 16, 2017

- John Hanna, MBA, R.Ph.
 Pharmacy Director
- Nicholas Trego, Pharm D
 Pharmacy Clinical Operations Manager



Discussion Overview

- ➤ BWC Prescription Benefit Program 2016
- Program Activity & Initiatives 2016
- Drug Utilization 2016
- ➤ Injured Workers & Opioids 2011 2016
- Mission Focus Going Forward



The BWC Pharmacy Program CY-2016 vs CY-2015

- ≥38,037 Injured Workers received an Rx (-12%)
- >767,258 Prescriptions covered (-10%)
- >\$85.6M total prescription cost (-7.7%)
 - Average Unit cost/Rx = \$108.55 (+2.8%)
 - Average Rx Cost/Injured Worker= \$2,250(+5.1%)
- ➤ Generic Dispensing Rate = 86%

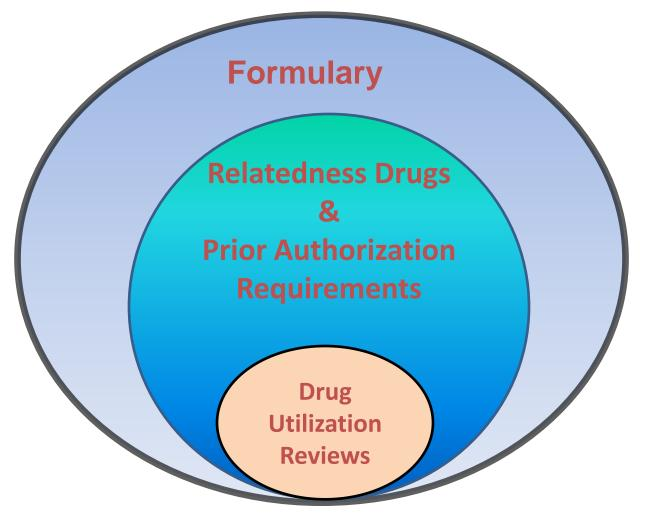


The BWC Pharmacy Program Mission

Manage drug utilization to ensure coverage for necessary medications to allow proper care of injured workers in a fiscally responsible manner.



Drug Utilization Management Tools





BWC Pharmacy Program Initiatives 2010 - 2017

- 2010 Introduction of Morphine Equivalent Doses (MED)
- 2010 BWC Formulary and Acetaminophen Monitoring
- 2012 Initiated Significant Changes to the BWC Formulary
- 2013 Developed Formal Criteria for Selecting Claims for a DUR
- 2014 Access to OARRS for Data to Assess Opioid Prescribing
- 2015 Covers Naloxone Products for Overdose Prevention
- 2016 Moves Opioid Prescribing Guidelines to OAC
- 2017 Major Revamping of Opioid Coverage



Pharmacy Program 2016 Initiatives

- ➤ Medication Reviews added to MCO contracts
 - Based on high risk drug regimens & age
 - Joint Work Group will be reviewing outcomes
- ➤ Prior Authorization Process brought into the pharmacy department
 - Pharmacy staff handles on average 60 PAs/day
 - Avg Turnaround is 4 hours (vs previous 2.5 days)
 - Pharmacy call center averages 68 calls per day



Pharmacy Program 2016 Initiatives

- ➤ Opioid Prescribing Rule (Effective 10/1/16)
 - ➤BWC is the first state agency in Ohio to link best prescribing practices to prescription coverage
 - ➤ This rule allows for treatment of opioid dependence without it being allowed in the claim
 - ➤ Joint Work Group will be developing tools for MCOs to apply the rule.
 - ➤ Developed Patient Education around Opioid Use
 - https://www.bwc.ohio.gov/provider/brochureware/OpioidEducate/default.asp



Pharmacy Program 2016 Initiatives

- ➤ Revision of opioid coverage (Effective 1/1/17)
 - BWC is the first state agency in Ohio to use the OAC to limit covered quantities of opioids
 - Stopped coverage of use of concurrent immediate release opioids
 - Stopped coverage of post-op use of sustained release opioids
 - Requires a decrease in IR opioid when SR is started.



The BWC Formulary (O.A.C. 4123-6-21.3)

- ➤ What is a drug formulary?
- ➤ Why was it implemented?
- ➤ What makes BWC's unique?
- ➤ How was it designed?
- > When did it become effective?
- ➤ How is it managed?



• Effective 1/1/2017

Sustained Release (SR) Opioid Coverage

- Concurrent use of any SR opioid, with any injectable opioid will not be covered.
- SR Opioids will <u>NOT</u> be covered post-op unless prescribed in the claim before surgery
- Duplicate therapy with long acting opioids will not be allowed
- Oxycontin coverage requires 60 days with Immediate Release (IR) Oxycodone or failure of IR Morphine
- Quantity Limits based on approved FDA dosing.
 - PA required to exceed this level (includes current claims)



- Effective 1/1/2017
 Immediate Release (IR) Opioids
 - First Opioid Rx coverage limited to 7days or 30 doses
 - Concurrent use of >1 IR opioid not covered
 - Methadone no longer covered as an IR drug
 - Quantity limit of 6 doses/day (PA required to exceed)
 - 50% dose reduction required within 6 months of starting SR Opioid



Effective 10/01/2017

Formulary Coverage Revisions:

- Marinol- step therapy (except with chemotherapy)
- Lyrica- quantity and max dose limits
- ED medications (Viagra, Cialis)- prevent duplicate therapy
- Opioid Induced Constipation (OIC) medications (Movantik, Amitiza, Relistor)- step therapy
- Lidocaine 4% and 5% products- step therapy



- Effective 10/01/2017
 - Medication Removals:
 - Opana® ER
 - Fluoxetine tablets
 - Alprazolam
 - Pexeva
 - Methyl salicylate liquid- common topical compound component



Formulary Impact: Drug Utilization

FY2016 vs FY2011

- >44% fewer Injured workers received opioids
 - ➤ Opioid prescriptions (-48%)
- > 69% fewer Injured workers received muscle relaxants
 - Muscle relaxant prescriptions (-80%)
- > 83% fewer injured workers received anti-ulcer drugs
 - > Anti-Ulcer prescriptions (-85%)



Formulary Impact: Drug Costs

FY2016 vs FY2011

➤ Total drug costs: -\$46 million (-34%)

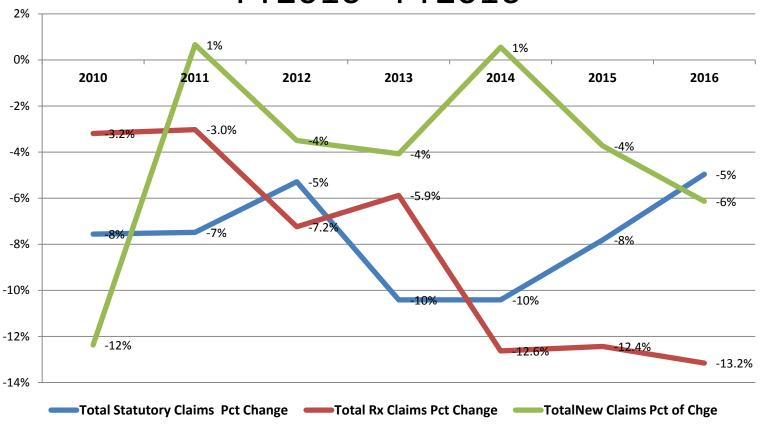
Opioids: -\$22 million (-40%)

Muscle relaxants: -\$2.9 million (-80%)

Anti-ulcer drugs: -\$6 million (-95%)



Annual Rate of Change in Claims Volume FY2010 - FY2016

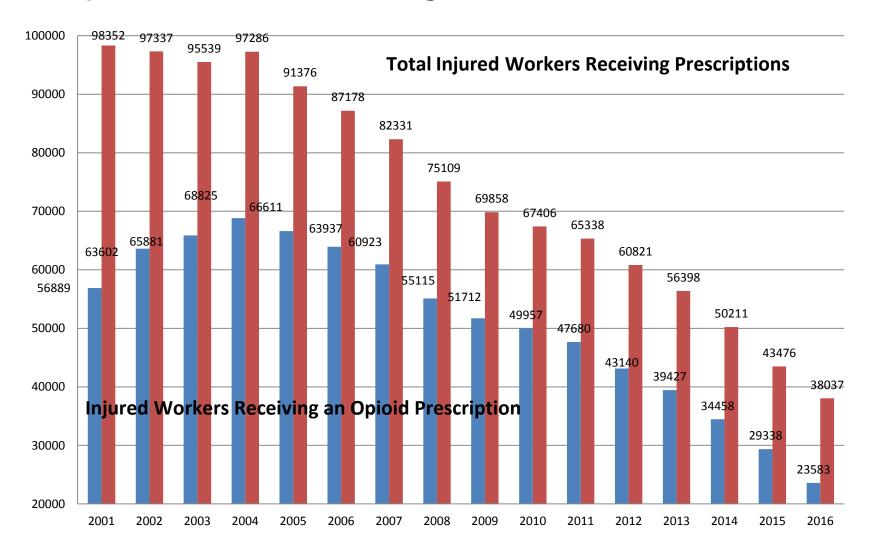


Average Changes Since 2012 (First Full Year of Formulary):

Total Statutory Claims Avg -8%/yr (-81,272) Total Rx Claims Avg -10.3%/yr (-4546/yr) Total New Claims Avg -3%/yr (-4384/yr)

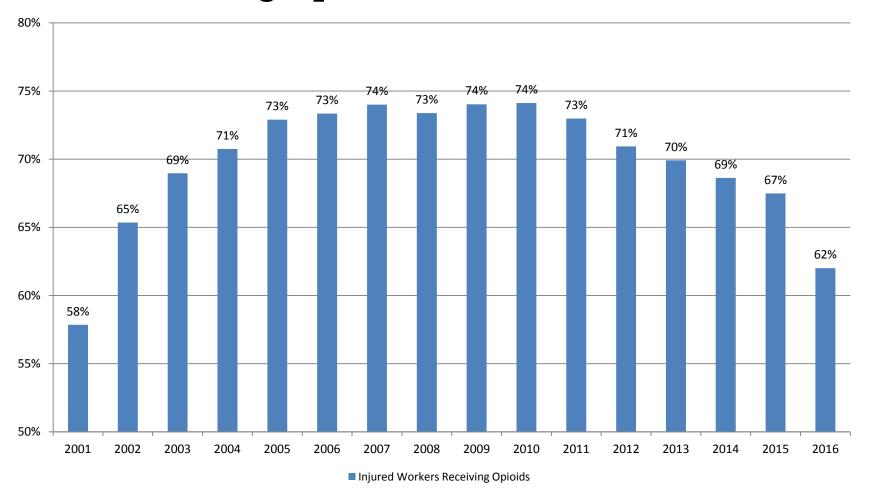


Injured Workers Receiving Medications 2001 to 2016



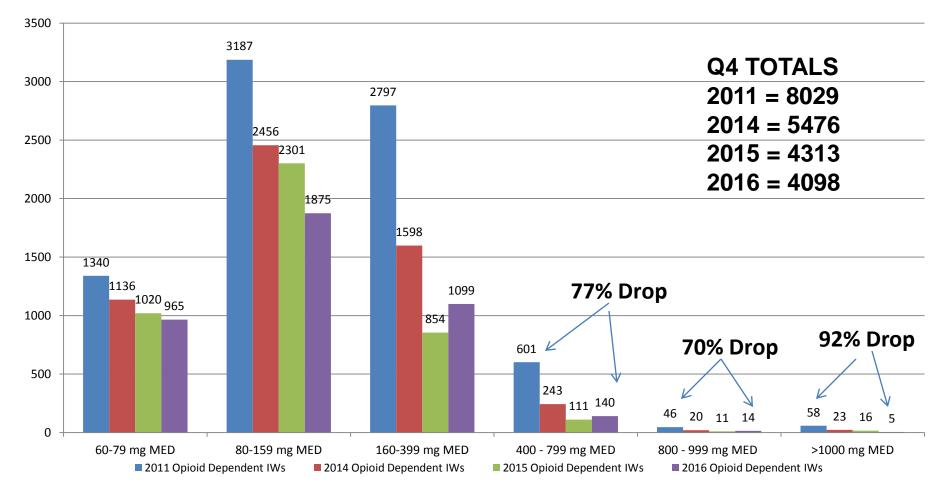


Percent of Injured Workers Receiving Medications Also Receiving Opioids 2001 - 2016





Opioid Dependence (Injured Workers Above 60mg MED/Day)





Going Forward in 2017

- Implement an automated process to identify high risk medication regimens and trigger direct clinical staff contact with the prescriber.
- > Enforce the opioid prescribing rule
- ➤ Automate the PA Process to reduce the administrative workload on prescribers
- Initiate a retail pharmacy based medication therapy management program to coordinate medications in high risk claims.



Thank You!

Questions?